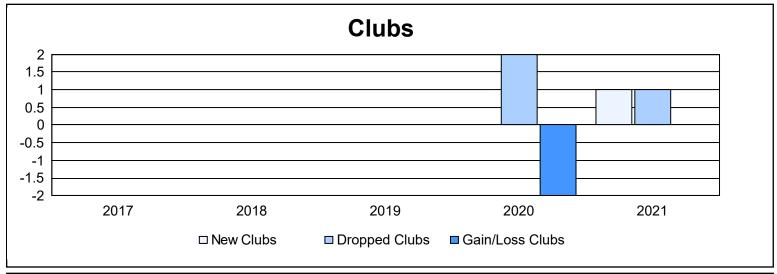
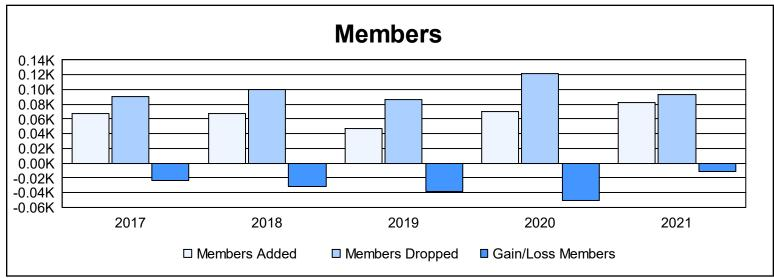
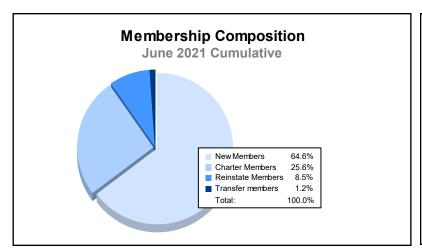
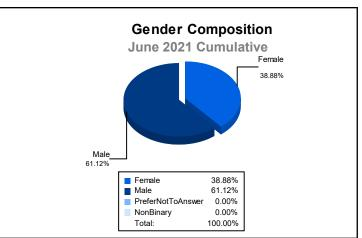
District 20 E2 As of June 2021 Cumulative

Year	New Clubs	Dropped Clubs	Gain/ Loss Clubs	New Members	Charter Members	Reinstate Members	Transfer Members	Total Member Added	Total Members Dropped	Gain/ Loss Members
2016-2017	0	0	0	62	1	1	3	67	91	-24
2017-2018	0	0	0	61	0	0	7	68	100	-32
2018-2019	0	0	0	41	0	3	3	47	86	-39
2019-2020	0	2	-2	61	0	1	8	70	121	-51
2020-2021	1	1	0	53	21	7	1	82	93	-11
Average	0	1	0	56	4	2	4	67	98	-31









MBR0065 Page 2 of 2 5/10/2022 2:54:43AM